



Department of Transportation Bridge Engineering Section

4040 Fairview Industrial Dr. SE, MS #4 Salem, OR 97302-1142

> Phone: (503) 986-4200 Fax: (503) 986-3407

November 10, 2021

Brian Nicholas Public Works Director Marion County 5155 Silverton Road NE Salem, Oregon 97305

SUBJECT: Load Restriction Recommendation

Salem Ditch, Wilco Rd

Marion County

Bridge Number 47C95

Recommendation

An updated load rating was completed to reflect the current condition of the structure and ODOT's current load rating procedures. Based on the results of the updated load rating, we recommend the bridge be posted at 23 tons for the Type 3, 35 tons for the Type 3S2, 40 tons for the Type 3-3, 21 tons for the SU4, 22 tons for the SU5 and 23 tons for the SU6 and SU7.

Background

The Salem Ditch, Wilco Rd (Br. No. 47C95) is a three span, 55 foot long, timber slab bridge built in 1968. The August 2021 bridge inspection report indicates the superstructure is in "poor" condition and the substructure is in "fair" condition. The bridge is not currently load posted.

Repair Options

Shear in the timber cap at bents 2 and 3 controls the rating. Strengthening of the timber caps at bents 2 and 3 will allow the bridge to not require load posting.

While not controlling the load rating, there are three urgent maintenance recommendations for timber slab.

Posting Responsibility

ODOT recommends this bridge be posted for load. It is ultimately the owner's responsibility to have the structure posted. The correct signs shall be in place no later than December 10, 2021. The posting signs shall be similar to the figure as shown on the last page of this letter. In addition to placing posting signs at each end of the bridge, signs shall be placed at approach road intersections or other points where prohibited vehicles can detour or turn around.

To assist us in complying with the National Bridge Inspection Standards, please email digital images of the posting signs to Nam Bui to verify the posting complies with ODOT recommendations and FHWA requirements.

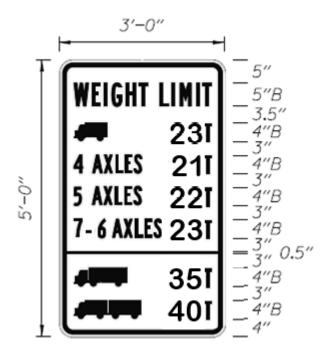
Contact Nam Bui, Local Agency Load Rating Engineer at (503) 986-3382 or e-mail Nam.N.Bui@odot.state.or.us, for any questions on these issues.

Sincerely,

Ray Bottenberg, P.E., S.E. Interim State Bridge Engineer

Cc: William Brownlee, Marion County Senior Engineering Technician Jill Ogden, Marion County Senior Engineering Technician Lani Radtke, Marion County Engineering Division Manager Joel Boothe, State Bridge Operations Engineer Bert Hartman, State Bridge Program & Standards Engineer Rich King, Local Agency Coordinator Tim Rogers, FHWA Oregon Division Bridge Engineer Holly Winston, Senior Local Bridge Standards Engineer Mike Goff, Senior Bridge Inspector Cole Mullis, District 3 Manager Tim Swift, Assistant District Manager John Huestis, Area Manager Ernesto Zavala, Bridge Maintenance Supervisor David Warren, Region 2 Maintenance & Operations Manager Michele Becker, Region 2 Strategic Communications Manager Lindsay Baker, Interim Communications Section Manager Kathryn Van Hecke, US Forest Service Regional Structures Engineer Dana Cork, OR/WA BLM Bridge Program Manager Jon Rooper, Senior Load Rating Engineer Joe Charbonneau, Load Rating Engineer Dick Groff, Senior Load Rating Engineer, Retired Nam Bui, Local Agency Load Rating Engineer Paul Tichenor, Administrative Specialist Anthony Barghini, Over-Dimension Manager Charlie Hutto, Over-Dimension Program Coordinator Yvonne Wolf, Over-Dimension Program Specialist

Weight Limit Signs from ODOT Sign Policy and Guidelines, Chapter 3, page 3-111



Sign No. OR12-5f



Bridge Posting Requirements for Specialized Hauling Vehicles (SHVs)

Specialized Hauling Vehicles (SHVs) are legal vehicles with legal axle weights that meet the Federal Bridge Formula (Formula B) equation for maximum axle group weight and represent short wheel based vehicles with multiple drop axles (such as modern concrete and dump trucks). These vehicles are commonly used in the construction, waste management, bulk cargo and commodities hauling industries. These vehicles consist of moveable axles that raise or lower as needed for weight, and result in higher loads concentrated over shorter distance.

Since the 1975 adoption of the American Association of State Highway and Transportation Officials (AASHTO) family of three legal loads, the trucking industry has introduced specialized single-unit trucks with closely spaced multiple axles that make it possible for these short-wheelbase trucks to carry the maximum load of up to 80,000 lbs and still meet the "Formula B" equation. The AASHTO family of three legal loads selected at the time to closely match the Formula B in the short, medium, and long truck length ranges do not represent these newer axle configurations. These SHV trucks cause force effects in bridges that exceed the stresses induced by the Type 3, Type 3S2, or Type 3-3 legal vehicles by over 50 percent in certain cases. The shorter bridge spans are most sensitive to the newer SHV axle configurations.

The Federal Highway Administration (FHWA) sent a memo to all states on November 15, 2013 requiring every state to post bridges for SHVs that do not pass a load rating analysis for these vehicles, in addition to the current standard legal vehicles.

Routine Commercial Traffic Truck Models

To understand how the SHVs differ from the current standard legal vehicles, it is necessary to know what the standard legal vehicles are. The AASHTO legal vehicles, designated as Type 3, Type 3S2, and Type 3-3 are sufficiently representative of routine average truck configurations in use today, and are used as vehicle models for load rating. When a load rating shows that a bridge does not have sufficient capacity for any one of these standard legal vehicles, the bridge must be posted for load.

When a bridge needs to be posted for less than legal loads, Oregon uses a single weight-limit sign or a three-vehicle combination sign that conforms to FHWA's *Manual on Uniform Traffic Control Devices* (MUTCD). Some truck operators make the mistake to try and count the number of axles/wheels shown on the silhouettes in the posting sign to determine which one controls for their vehicle. The

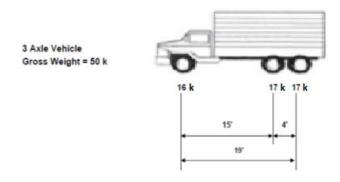




reason that is a mistake is that the top silhouette represents all single-unit legal vehicles; regardless of the number of axles/wheels they may have. Likewise, the middle silhouette represents all semi-tractor and trailer legal vehicles; regardless of the number of axles/wheels they may have. And the bottom silhouette represents double combination vehicles of either a single-unit vehicle or a semi-tractor and trailer towing a loaded trailer. In general, the silhouettes on the three-vehicle combination sign represent the Type 3, Type 3S2, and Type 3-3 Legal Vehicles that are used in bridge load ratings and load postings.

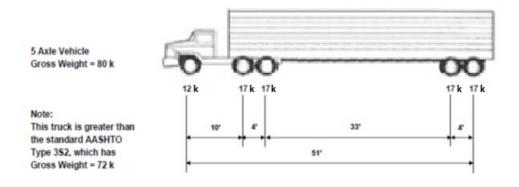
Type 3 Legal Truck

The Type 3 legal vehicle is a three axle single-unit vehicle with a gross vehicle weight of 50,000 LBS (25 tons).



Type 3S2 Legal Truck

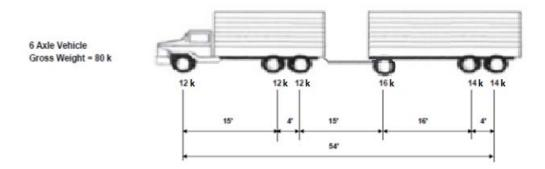
The Oregon Type 3S2 legal vehicle is a five axle semi-tractor and trailer combination with a gross vehicle weight of 80,000 LBS (40 tons). This Oregon vehicle model is heavier than the 72,000 LBS (36 tons) national Type 3S2 vehicle model.





Type 3-3 Legal Truck

The Type 3-3 legal vehicle is a six axle combination of a single-unit vehicle pulling a loaded trailer with a gross vehicle weight of 80,000 LBS (40 tons).

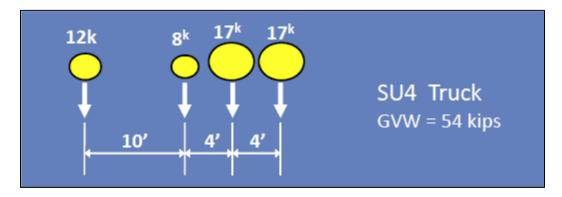


Specialized Hauling Vehicle (SHV) Models

Four Specialized Hauling Vehicle models were adopted by AASHTO in 2005 to represent new trucks that comply with Formula B and meet all Federal weight regulations.

SU4 Legal Truck

The first SHV model is the SU4, which is a four axle vehicle with a gross vehicle weight of 54,000 LBS (27 tons).

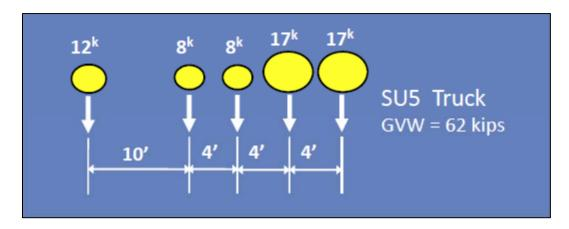








<u>SU5 Legal Truck</u>
The second SHV model is the SU5, which a five axle vehicle with a gross vehicle weight of 62,000 LBS (31 tons).



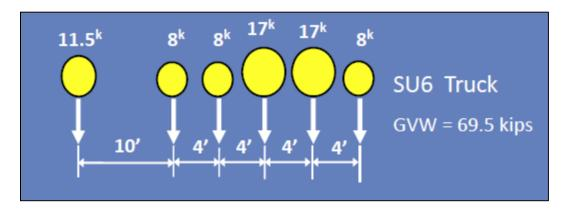








<u>SU6 Legal Truck</u>
The third SHV model is the SU6, which is a six axle vehicle with a gross vehicle weight of 69,500 LBS (34.75 tons).



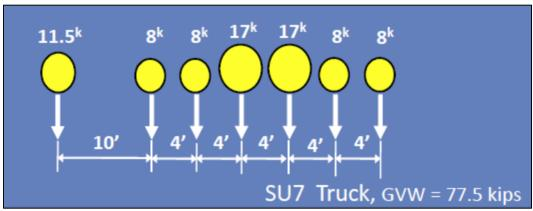






SU7 Legal Truck

The fourth SHV model is the SU7, which is a seven axle vehicle with a gross vehicle weight of 77,500 LBS (38.75 tons).





Bridge Load Posting for SHVs

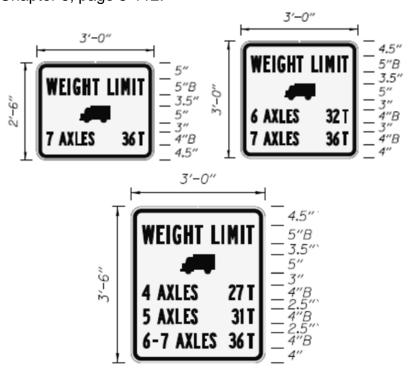
When a load rating shows that a bridge does not have sufficient capacity for any one of the four Specialized Hauling Vehicle models, the bridge must be posted



for load. Posting signs must conform to the Manual on Uniform Traffic Control Devices (MUTCD). The MUTCD only has one sign (R12-5) that has silhouettes of trucks for load posting; which are for the three standard legal vehicles. The MUTCD does not allow any other silhouettes of trucks to be used on signs, so there will be no new silhouettes depicting the SHVs on a posting sign. Plus, there is a safety issue of having truck drivers attempting to count the number of axles depicted on a sign while travelling at highway speeds.

The MUTCD does allow the language on posting signs to be modified to account for the posting of Specialized Hauling Vehicles. It is up to each state to determine the language to be used on the posting signs for SHVs. ODOT has designed three new posting signs that will be used under different scenarios when a bridge requires posting for SHVs.

Since SHV trucks can cause force effects in bridges that exceed the stresses induced by the Type 3, Type 3S2, or Type 3-3 legal vehicles by over 50 percent in certain cases, there is a possibility that a bridge has sufficient capacity for legal axle weights and 80,000 LBS GVW for routine commercial traffic, but does not have sufficient capacity for the different SHV configurations. Instead of penalizing all trucks from using the bridge, the following posting sign was developed to restrict only multi-axle single unit vehicles to a lower gross vehicle weight. The posted weight for each single unit vehicle will be determined on a case-by-case basis for the safe load capacity of the bridge. The following weight limit signs are designated as Sign Number OR12-5g from the ODOT Sign Policy and Guidelines, Chapter 3, page 3-112.





The second posting sign is to be used when both routine commercial traffic and SHVs are required to be posted for load. The following variations of the weight limit sign are designated as Sign Number OR12-5f from the ODOT Sign Policy and Guidelines, Chapter 3, page 3-111.

